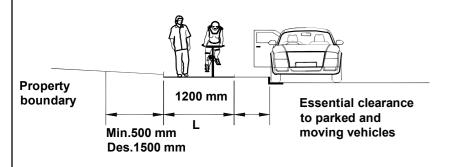
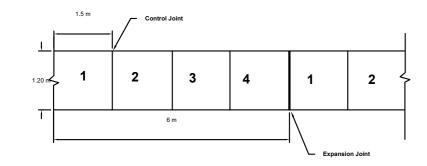


FOOT PATH- DESIGN-BLAND SHIRE COUNCIL

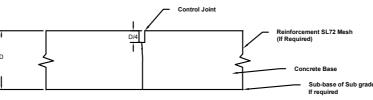


Situation	Desired Width	Comments		
General low demand	L =1.2 to 1.0 m (Absolute min)	General minimum is 1.2 m from most roads and streets. Clear width required for one wheelchair.Not adequate for commercial or shopping		
High pedestrian volume	L= 2.4 m (or higher based on demand)	Generally commercial and shopping areas.		
For Wheelchairs to pass	L= 1.8 to 1.5 m (Desirable minimum)	Allow for two wheelchair to pass (1.8 m comfortable,1.5 m minimum		

Footpath- Plan View

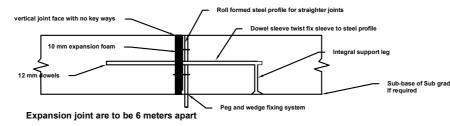


Control Joint (With out Reinforcement)

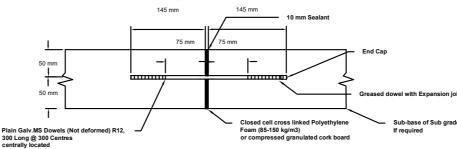


Note D=100 mm Control joint are to be at 1.5 meters apart No expansion joint is provided, however before construction approval is needed from Council

Expansion Joint 1- Without Reinforcement



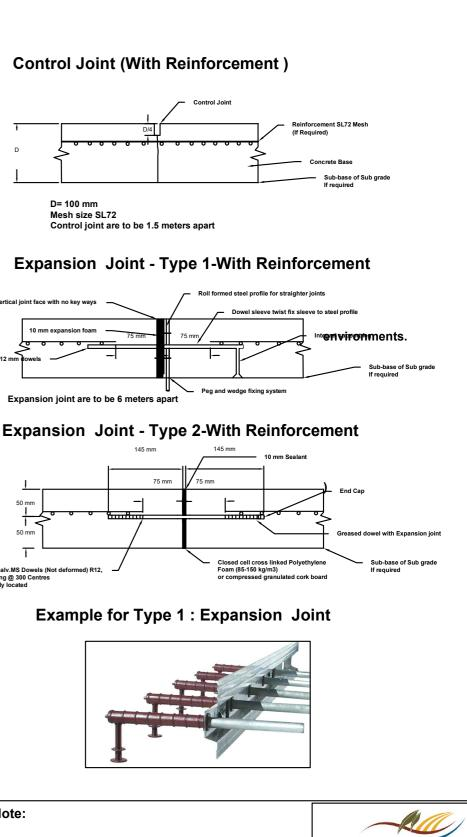
Expansion Joint -Type 2 - Without Reinforcement

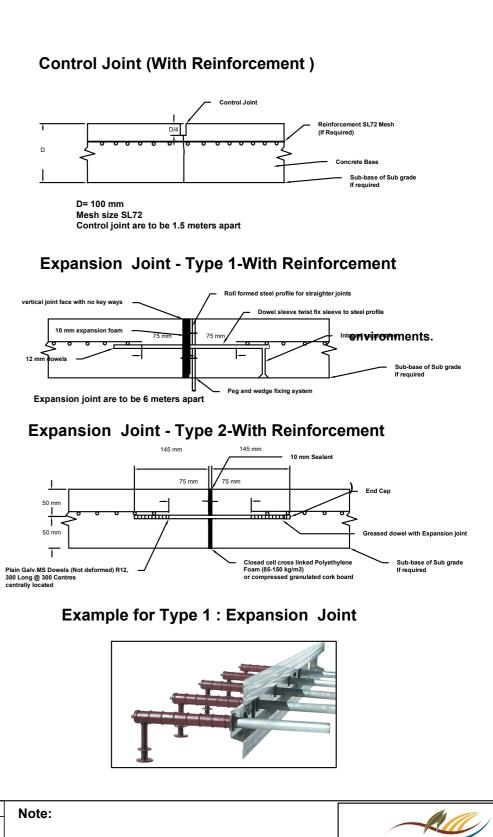


Notes

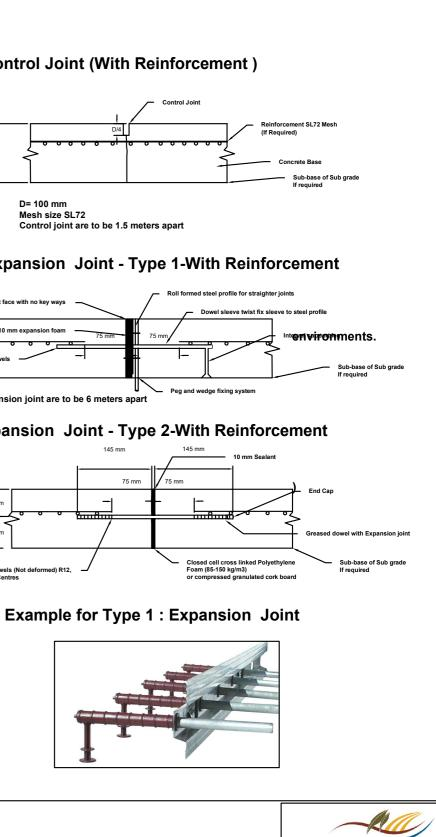
- SHARED PATHS SIGNAGE SHALL BE PROVIDED AND LOCATED GENERALLY IN ACCORDANCE WITH AUSTROADS AND RMS 1. STANDARDS
- 2.
- STANDARDS SELECTION OF REINFORCEMENTS AND TYPE OF EXPANSION JOINT IS BASED ON FIELD CONDITION(COUNCIL INSPECTION NEEDED), HOWEVER IT SHOULD ACHIEVE STRENGTH 25 MPa WITH A MAXIMUM 20mm AGGREGATE SIZE ALL FINISHED SURFACES ARE TO BE NON-SLIP AND MAINTAIN AN EVEN SURFACE COMPLYING WITH AS4586 AND AS3661.1 3
- (Broom Finish) SUB-BASE TO BE LAID ON APPROVED COMPACTED NATURAL SUB-GRADE UNSUITABLE SUB-GRADE IS TO BE REMOVED AND 4
- REPLACED MAXIMUM CROSS FALL ON ALL CONCRETE PATHS IS TO BE 2.5% (1 IN 40) IN ACCORDANCE WITH AS 1428 REQUIREMENTS 5.
- SPACING OF CONTROL & EXPANSION JOINTS TO BE AS PER TABLE. EXPANSION JOINTS TO BE CONNOLLY EXPANSION JOINTS OR EQUIVALENT APPROVED BY COUNCIL 7. CONNOLLY JOINTS (OR APPROVED EQUIVALENT) ARE TO BE INSTALLED IN ACCORDANCE WITH THE MANUFACTURER'S
- INSTRUCTIONS OR GUIDELINES ALL CONCRETE TO BE CURED BY USE OF PLASTIC SHEETING, DAMP SAND OR COMMERCIAL CURING COMPOUNDS 8.
- ALL JOINTS TO BE SMOOTH WITH MINIMAL IRREGULARITIES. CONCRETE MUST BE FINISHED FLUSH WITH THE TOP OF EACH JOINT SECTION
- 10. FINISHED PATH SURFACES, SHALL NOT DEVIATE BY MORE THAN 5MM ON 3M STRAIGHT EDGE
- 11. DISTURBED AREAS ADJACENT TO THE FOOTPATH ARE TO BE TURFED 12. NON STANDARD TREATMENTS WILL BE SUBJECT TO APPROVAL BY COUNCIL

SCALE		Made by: Alex Saju	Approved By : Will Marsh	REVISIONS . 13/07/2020		BLAND SHIRE COUNCIL	Note:
DATUM	Not in Scale SURVEYED MBM DESIGNED MBM			13/07/2020		FOOT PATH- DESIGN-BLAND SHIRE COUNCIL	
DATOM	FIELD BOOK DRAWN	10/02/0000			BLAND SHIRE COUNCIL		





<u> </u>	
50 mm	
50 mm	
50 mm	



BLAND SHIRE COUNCIL west wyalow